

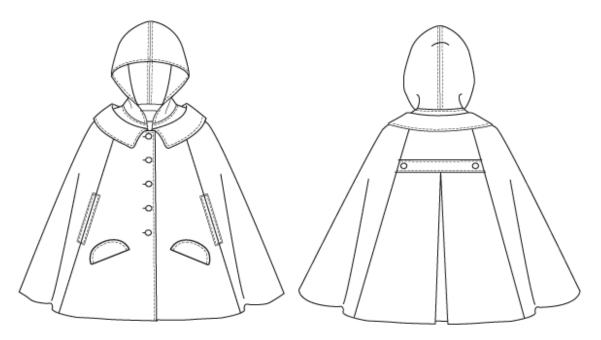
# MATRICULATION AND SECONDARY EDUCATION CERTIFICATE EXAMINATIONS BOARD

## SECONDARY EDUCATION CERTIFICATE LEVEL 2021 MAIN SESSION

SUBJECT:	Textiles and Design
PAPER NUMBER:	I
DATE:	23 <sup>rd</sup> June 2021
TIME:	4:00 p.m. to 6:05 p.m.


#### Answer **ALL** questions.

1. Capes have recently made a comeback in fashion. The diagrams below show the front and back views of a cape.



Source: https://sewing.patternreview.com/Patterns/50254

- a. On the diagrams above, mark with an arrow **FIVE** fashion features. Label **each** fashion feature. (5)
- b. List **THREE** occasions where one can wear the above cape.



c. Mention **THREE** fabrics which would be suitable to make this cape.



d. Choose **ONE** of the fabrics mentioned in part (c), and give **TWO** reasons why it is suitable for the cape.

Fabric:	
Reason 1:	
	(2)
Reason 2:	

- e. The pictures below show four different seams.
  - i. State the correct name of **each** seam in the space below each picture.

Source:	Source:	Source:	Source:
http://ditchstitcher.blogspot	http://www.worsewear.com	https://www.wikiwand.com	shorturl.at/bmpOX
.com			

(2)

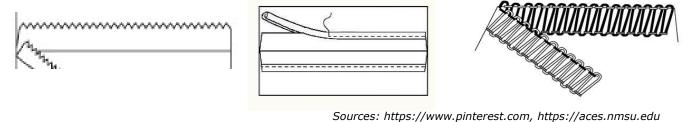
ii. State the name of the seam which is most suitable to be used for making the cape.

\_\_\_\_\_(1/2)

\_\_\_\_\_(2)

iii. Give **ONE** reason for your answer.

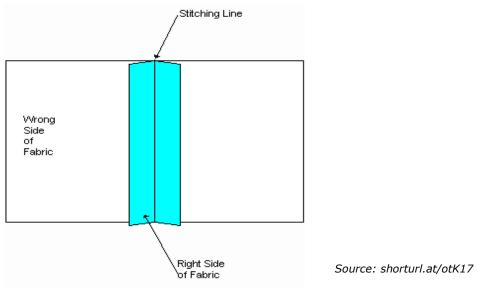
f. Label the following seam edge finishes in the space provided below each picture.



(1½)

g. Give **TWO** reasons why seam edge finishes are important.

- •\_\_\_\_\_(4)
- h. On the diagram provided, draw and name another seam edge finish.




Name of edge finish: \_\_\_\_\_

- i. Trimmings are commonly used to decorate capes.
  - i. Mention **FOUR** trimmings that can be used on the cape.

(2)

\_(2)

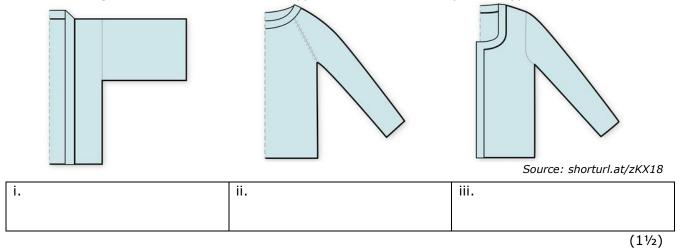
- ii. Explain by giving an example, **TWO** reasons why trimmings may be used on capes.
  - \_\_\_\_\_(2) • \_\_\_\_\_(2)
- iii. Use the diagram below to draw and label **TWO** types of trimmings which can be used to enhance the appearance of a woman's cape.



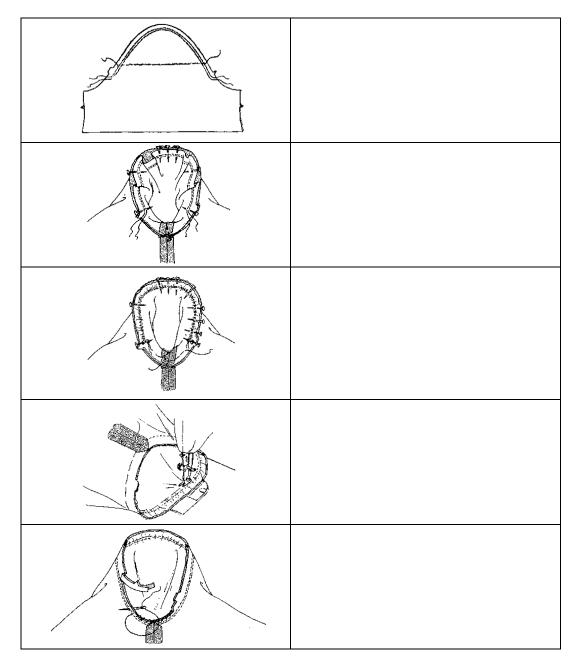
(2)



2. a. The diagrams below show different types of sleeves. Identify **each** type of sleeve shown.



b. Max would like to construct sleeve (iii) above. Use the diagrams below to explain the process to construct this sleeve.



Source: http://www.theweebsite.com (5)

c. Max would like to sew a puffed sleeve. However he does not have a pattern. Explain the pattern alteration that needs to be made from a plain sleeve to a puffed sleeve. Draw the pattern alteration in the space provided.

Pattern drawing:	Explanation:
(1)	(5)

d. Max wants to finish the edge of the sleeve neatly.

i. Mention **ONE** way how to finish off a sleeve bottom edge without using a traditional hem.

\_\_\_\_\_ (1/2)

ii. In the space below draw **ONE** other type of sleeve edge finish **not** mentioned in part (di).



(1)

(Total: 14 marks)

- 3. Interfacings are commonly used when constructing garments.
  - a. Why are interfacings used?

b. State another name for interfacing.

- \_\_\_\_\_(1/2)
- c. Mention **THREE** types of interfacing commonly used in clothing.
- (1½)
  - d. Describe the difference between an extended facing and a shaped facing.
- \_\_\_\_ (2)

(1)

e. The diagrams below show examples of an extended facing and a shaped facing. Label the diagrams accordingly.




Source: shorturl.at/szEO4



f. Explain how to cut and apply interfacing for a shaped facing.


i.	
ii.	
iii.	
iv.	
	(4)

g. On the diagram below, label **THREE** different places where interfacing may be used.



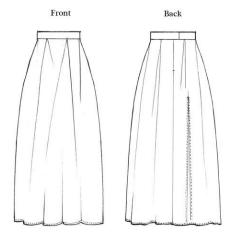
Source: shorturl.at/brzL0 (3)

h. Mention **TWO** things one should think about before choosing interfacing.



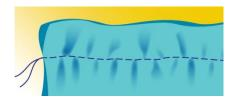
(Total: 18 marks)

4. Martha wants to sew a skirt and has found the following skirt diagram on a magazine.



Source: shorturl.at/eDJQ8

- a. Martha has decided to use velvet fabric for her skirt. List **TWO** characteristics of velvet fabric.
  - •\_\_\_\_\_(2)
- b. Describe **TWO** important things which Martha must keep in mind before cutting velvet.
  - \_\_\_\_\_\_(2)
- c. While sewing, Martha noticed that her fabric is puckering. Identify an important step that Martha must follow before sewing velvet fabric to avoid puckering and explain why such a step is important.



Source: shorturl.at/ajw07

Please turn the page.

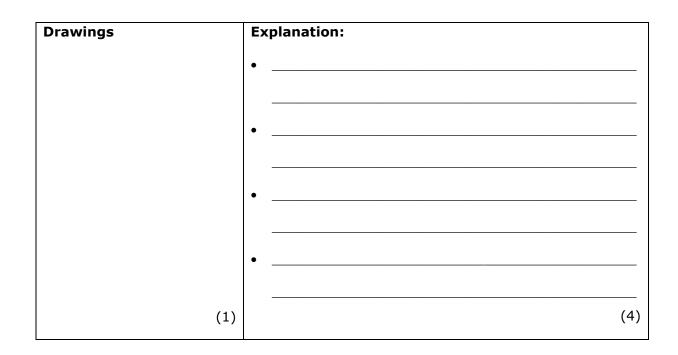
5. Alison will be sewing this blouse.



#### Source: shorturl.at/jwFOS

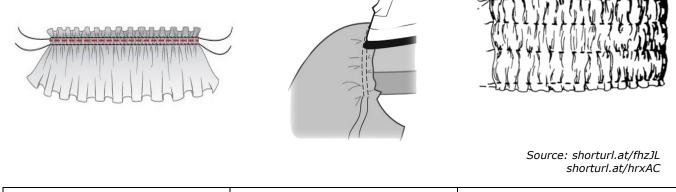
a.	Label <b>FOUR</b> fashion features on the blouse.	(4)
b.	Alison has decided to use chiffon fabric for her blouse.	
	i. Suggest <b>ONE</b> other suitable fabric for the blouse.	
		(1/2)
	ii. Give <b>ONE</b> reason for your choice of fabric.	
		(2)
c.	Mention <b>ONE</b> seam which is suitable to be used on transparent fabric.	
		(1/2)

d. Use the space below to draw and explain how to construct the seam mentioned in part (c).



### (Total: 12 marks)

- 6. When constructing garments, fullness can be controlled in different ways.
  - a. Shirring, gathering and easing are three different ways of controlling fullness. Label the diagrams in the space provided below.



	· · · · · ·
	(11/2)
	(1/2)

b. Use the space provided to draw and explain how to do gathering by hand.

(1)	(1)
	(1)
(1)	(1)
(1)	(1)
	(1)

c. i. Explain why easing is used.

#### ii. Identify **THREE** places where easing may be used.

	(1½)

#### d. Explain the difference between gathering and easing.

\_\_\_\_\_ (2)

(Total: 13 marks)



# MATRICULATION AND SECONDARY EDUCATION CERTIFICATE EXAMINATIONS BOARD

## SECONDARY EDUCATION CERTIFICATE LEVEL 2021 MAIN SESSION

SUBJECT:	Textiles and Design
PAPER NUMBER:	IIA
DATE:	28 <sup>th</sup> June 2021
TIME:	4:00 p.m. to 6:05 p.m.

Answer **ALL** questions.

### SECTION A (40 marks)

- 1. The sewing machine is a very useful piece of equipment.
  - a. On the diagram below, label the **FIVE** different parts of the sewing machine.



Source: https://set-magazine.com (5)

b. Give the function of the parts of the sewing machine listed below.


Part	Function
Thread guide	
Needle clamp	
Thread take-up lever	
Feed dog	
Foot pedal	

- c. Mention **TWO** safety procedures to follow whilst using the sewing machine.
  - \_\_\_\_\_ \_\_\_\_\_(2)

(5)

\_\_\_\_\_ (1)

- d. Name **ONE** safety procedure that one must follow after using the sewing machine.
- e. i. Identify the following **THREE** sewing machine faults.
  - ii. Give **ONE** remedy for each fault.



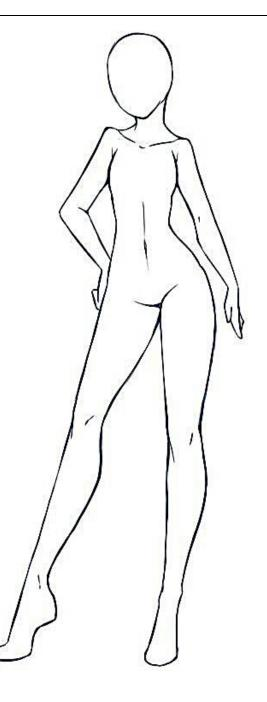
Source: https://blog.londasfiles.com/

 1	
	1-
8	

Fault:	
Remedy:	
	(2

Source: shorturl.at/wySX3

	Fault:	
	Remedy:	
Source: shorturl.at/dtwBJ	(Total: 19 ma	(2) r <b>ks)</b>
2. a. What is the use of a moo	d board?	
		_ (2)
b. Amy has a pear body sha	pe.	
	of clothing or accessories that Amy can use to enhance her l	hodv
figure.		
figure.		(1)
	f clothing or accessories that Amy should avoid.	
	f clothing or accessories that Amy should avoid.	
ii. Suggest <b>TWO</b> items of 		(1) (1)
ii. Suggest <b>TWO</b> items of 	a birthday party. In the space provided on the following p fit for Amy's pear body shape.	(1) (1) (1) page,



Source: shorturl.at/bkFW1

c. i. Identify **ONE** advantage and **ONE** disadvantage of making your own clothes.

Advantage:	
Disadvantage:	
	(2)

ii.	Compare and contrast between making your own clothes against buying ready-made clothes.
	(3)
d. Ad	lverts can be highly persuasive.
i.	List <b>THREE</b> techniques that are often used in adverts to persuade customers to buy.
	•
	•(3)
ii.	Describe the influence that fashion bloggers and influencers might have on customers.
	(2)
e. Ic	entify <b>TWO</b> ways of shopping for clothes at bargain prices.
•	(1)
	(Total: 21 marks)

Please turn the page.


#### SECTION B (60 marks)

- 3. The following question is about silk.
  - a. Fill-in the correct answer.
    - Silk is a \_\_\_\_\_\_ fibre. (1/2)
  - b. Look at the pictures below and circle the source of silk.



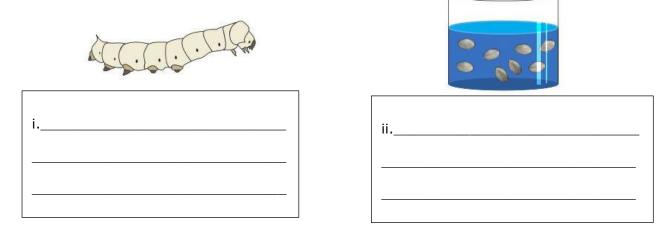
Source: shorturl.at/kyDM9 (1/2)

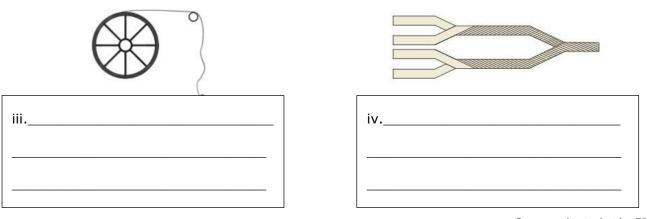
c. i. Name **TWO** different types of silk.



ii. Mention **TWO** properties of silk.

d. Use the diagrams below to explain the process of silk manufacturing.





Source: shorturl.at/gyEJ3

(4)

- e. Describe **TWO** precautions that one must take when sewing silk.
  - \_\_\_\_\_(2)
- f. State the correct type of thread and needle to use when sewing silk.

Thread	
Needle	

(1)

- g. Mention **TWO** precautions that one must take when pressing silk.
  - \_\_\_\_\_(2)
- h. Ellie has just bought a new silk pillowcase. In the space provided, draw a care label for silk.



Source: shorturl.at/yINS8 Source: https://wunderlabel.co.uk (5)

- i. Ellie noticed that after washing the pillowcase the colour faded.
  - i. List **TWO** rights that Ellie has a consumer.
    - •\_\_\_\_\_(2)
  - ii. Explain the steps that Ellie needs to take to redress her situation.

1.	
2.	
3.	
4.	
5.	

```
(5)
```

### (Total: 25 marks)

\_\_\_\_\_(2)

- This question is about the creative textile techniques.
   Jason would like to experiment with creative textile techniques and decides to try Batik.
  - a. Explain what is Batik.
  - b. Identify **FIVE** tools or materials required for making Batik.

		(2	1⁄2)

- c. State **TWO** safety procedures that Jason must take when doing Batik.
  - \_\_\_\_\_ (2)

d. Suggest the type of dye that Jason should use for Batik. Explain why he should use this dye.

Type of dye:	
Reason why:	(1½)

- e. Colours need to be considered carefully when doing creative textile techniques.
  - i. Explain what a colour wheel is.

(3)

ii. In the space below, draw and label a colour wheel indicating the primary and secondary colours.



iii. Give **TWO** examples of complimentary colours.


and	
and	
	 (2)

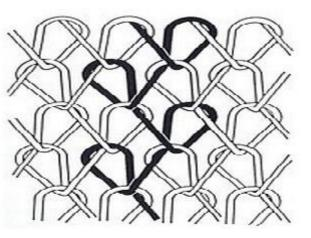
iv. Jason created the following motif using batik. On the motif, draw and label **TWO** embroidery stitches that Jason can make use of.




Source: shorturl.at/hkGW0 (4) (Total: 18 marks)

- 5. This question is about knitting.
  - a. Identify the following types of knitting.





Source: shorturl.at/muL89

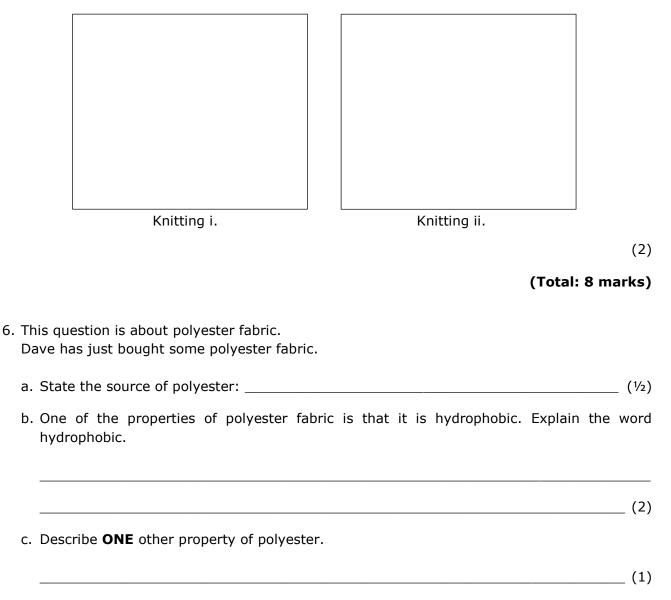


b. State **ONE** characteristic of **both** types of knitting.

Knitting i:	
Knitting ii:	
	(2)

- c. Describe **THREE** guidelines that one must follow when sewing knitted fabric.

d. In the boxes provided, draw **ONE** item that can be made from **each** type of knitting.



- d. Clara has a shirt which is 100% polyester.
  - i. Outline how Clara should wash her shirt.

\_\_\_\_\_(1)

ii. Clara spilt coffee with milk on her shirt. State the type of detergent Clara can use to clean her shirt.

iii. Explain the process of treating the coffee stain.

1.	
2.	
3.	
	(3)

e. Identify **ONE** fabric which is commonly blended with polyester.

\_\_\_\_ (1)

(Total: 9 marks)



## MATRICULATION AND SECONDARY EDUCATION CERTIFICATE EXAMINATIONS BOARD

## SECONDARY EDUCATION CERTIFICATE LEVEL 2021 MAIN SESSION

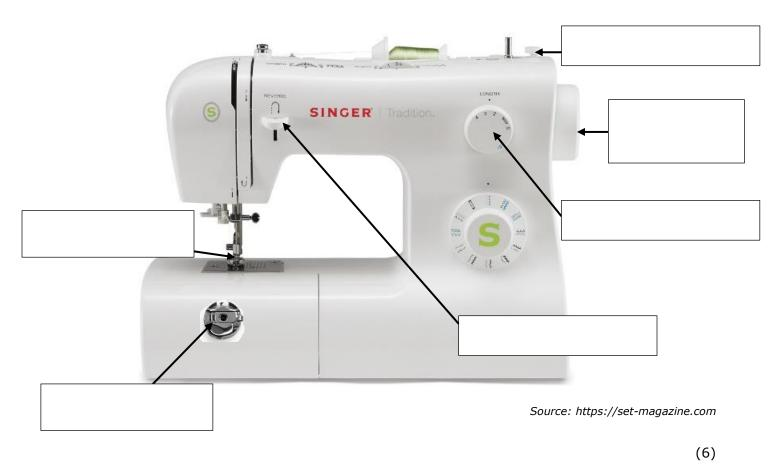
SUBJECT:	Textiles and Design
PAPER NUMBER:	IIB
DATE:	28 <sup>th</sup> June 2021
TIME:	4:00 p.m. to 6:05 p.m.

Answer **ALL** questions.

### SECTION A (40 marks)

- 1. The sewing machine is a very useful piece of equipment.
  - a. Use the words provided to label the **SIX** different parts of the sewing machine on the diagram below.

Presser foot, Bobbin winder, Reverse lever, Stitch length selector, Bobbin compartment, Balance wheel



b. Thread the sewing machine on the diagram above.

(1)

c. Match the parts of the sewing machine with the correct function.

	Part	Function	
1.	Thread guide	Helps the fabric to move.	
2.	Needle clamp	Pulls the thread from the spool through the machine.	
3.	Thread take-up lever	Holds the needle in place.	
4.	Stitch pattern selector	This is a small metal ring, on the face of sewing machine. It keeps the thread in position and guides the thread from the spool to the needle.	
5.	Feed dog	Selects the type of pattern you want to sew.	

(5)

- d. Describe **TWO** safety procedures that one must follow when using the sewing machine.
  - \_\_\_\_\_\_(2)
- e. The pictures below show sewing machine faults.

Explain how to remedy each fault.

Welling.	Fault: Puckered seams
	Remedy:
	(1)

Source: https://blog.londasfiles.com



	Fault: Broken Needle	
0	Remedy:	_
	(1	)
	·	-

Source: shorturl.at/wySX3

Fault: Missed stitches
Remedy:
(1)

Source: shorturl.at/dtwBJ

## (Total: 17 marks)

2. a. What is the use of a mood board?

\_\_\_\_\_ (2)

b. List **TWO** categories of people who make use of mood boards.

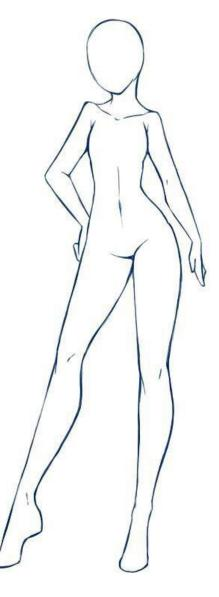
(1)

c. Mention **THREE** items that can be added to a mood board.

		(1½)

d. Amy has a pear body shape.

<ol> <li>Amy will be attending a birthday party. In the space provided on the fo design a complete outfit for Amy's pear body shape.</li> </ol>	llowing page, (3)
ii. Draw <b>TWO</b> suitable accessories.	(2)
iii. Colour the outfit.	(1)



Source: shorturl.at/bkFW1

e. Suggest **TWO** other occasions where Amy can wear the outfit you designed.

(1)

f. List **TWO** advantages and **TWO** disadvantages of making your own clothes.

Advantage 1:	
Advantage 2:	
Disadvantage 1:	
Disadvantage 2:	
	(4)

- g. Adverts can be highly persuasive.
  - i. Identify **TWO** techniques that are used in adverts to persuade customers to buy.
    - •\_\_\_\_\_(2)
  - ii. Mention **THREE** places where fashion adverts may be found.

	(11/2)

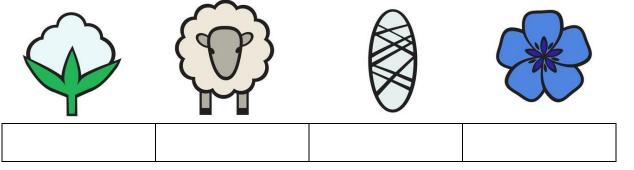
iii. Describe what a fashion blogger/influencer is.

- (2)
- h. Mention **TWO** of the best times of the year when shopping for clothes can be done at bargain prices.
  - •\_\_\_\_\_(2)

### (Total: 23 marks)

#### SECTION B (60 marks)

- 3. The following question is about silk.
  - a. Underline the correct answer:
    - Silk is a (regenerated / synthetic / natural) fibre. (1/2)
  - b. i. Look at the pictures below and circle the source of silk. (1/2)
    - ii. List the name of **each** source of fibre under each picture.



Source: shorturl.at/kyDM9 (2)

iii. List **TWO** properties of silk.

- •\_\_\_\_\_(2)
- c. Use the diagrams below to explain the process of silk manufacturing by filling in the missing words using the words provided.

thread, worms, cocoon, moth, dried, mulberry, hot, yarn, end, filament i. The \_\_\_\_\_ larvae feeds ii. The pupae inside are killed using on \_\_\_\_\_ leaves until \_\_\_\_\_ water which kills the and loosens the starts spinning it а \_\_\_\_\_ around itself. iii. One \_\_\_\_\_ of the silk is iv. Filaments are washed, passed through an eyelet and the \_\_\_\_\_ and twisted to \_\_\_\_\_ is reeled on to form \_\_\_\_\_ the wheel. Source: shorturl.at/gyEJ3 (5)

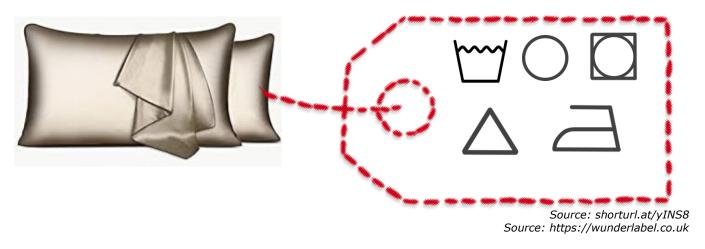
d. Write **ONE** precaution that one must take when sewing silk.

\_\_\_\_\_(1)

e. Circle the correct type of thread and needle to use when sewing silk.

Thread			
Polyester	Embroidery	Cotton	Metallic
	Needle		
Universal Needle	Fine Sharp needle	Ball Point Needle	Stretch needle

- f. List **TWO** pieces of equipment required to iron silk.
- g. Ellie has just bought a new silk pillowcase. In the space provided, fill-in a care label for silk.



(5)

(1)

(1)

- h. Ellie noticed that after washing the pillowcase the colour faded.
  - i. List **TWO** rights that Ellie has as a consumer.

•	 
٠	 (2)

ii. Ellie needs to redress her situation. Place the following steps in order.

Ask to speak to a customer representative and explain what happened including how you cared for the item.
Stop using the item and carefully pack it.
Ask for a product replacement or refund.
Go back to the shop and if available take receipt with you.
Thank the customer representative and if not satisfied, ask to speak to the manager.

i. Name **ONE** main silk producing country.

(Total: 25½ marks)

- This question is about creative textile techniques.
   Jason would like to experiment with creative textile techniques and decided to try Batik.
  - a. Explain what is Batik.

\_ (2)

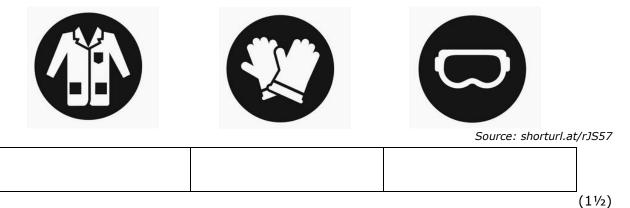
(5)

(1/2)

b. Mention **FIVE** tools or materials required when making Batik.

		] 2½)

c. Label the protective equipment that Jason must wear when doing Batik.



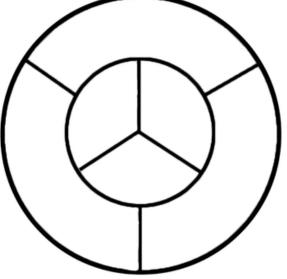
d. Circle the type of dye that Jason must use and give a reason for your answer.



- e. Colours need to be considered carefully when doing creative textile techniques.
  - i. What is a colour wheel?



ii. In the space below, fill-in a simple colour wheel and label the primary and secondary colours.



Source: shorturl.at/movMU

(6)

iii. Give **TWO** examples of complimentary colours.


	 	(2)
and		
 and		

iv. Jason created the following motif using batik. On the motif, draw and label **THREE** embroidery stitches that Jason can make use of.



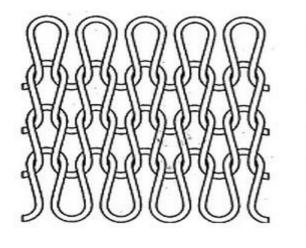
Source: shorturl.at/hkGW0 (6)

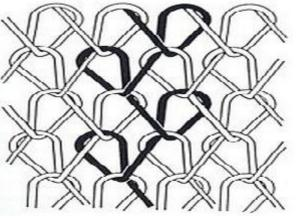
f. Name **THREE** other methods of colouring fabric.




(Total: 26 marks)

- 5. This question is about knitting.
  - a. Label the following types of knitting: warp and weft knitting.





Source: shorturl.at/muL89



b. In the box provided, draw **ONE** item that can be made from each type of knitting.



Warp Knitting

Weft Knitting

(2)

(Total: 3 marks)

Please turn the page.

- This question is about polyester fabric.
   Dave has just bought some polyester fabric.
  - a. Mention **TWO** properties of polyester.

•			(2)
b. Cl	ara has a shirt which is 10	00% polyester.	
i.	Explain how Clara should	wash her shirt.	
			(2)
ii.	Clara spilt coffee with m can use to clean her shirt	ilk on her shirt. Underline the correct	type of detergent Clara
	Biological Detergent	Non-Biological Detergent	Powder
			(1)
c. Li	st <b>ONE</b> type of fabric whic	h is commonly blended with polyester.	
			(1/2)

(Total: 5<sup>1</sup>/<sub>2</sub> marks)